

# PRODUCT DATASHEET FLOODLIGHT 20 W 4000 K IP65 WT

# FLOODLIGHT 20 | Floodlight with symmetrical light output with 20 W



# AREAS OF APPLICATION

- Replacement for floodlights with halogen lamps
- Car parks and underpasses
- Public areas
- Building facades
- Construction areas
- D-sign according to EN 60598-2-24 for fire-risk commercial unit, f. e. by accumulation of dust

#### **PRODUCT BENEFITS**

- Frosted cover made of tempered glass for uniform illumination
- Optimized weight and size due to compact design
- No upper light output ratio (ULOR 0%) when mounted at 0° tilt
- Energy savings of up to 90 % compared to halogen lamp floodlights
- 3 years guarantee

#### **PRODUCT FEATURES**

- Luminaire efficacy: up to 110  $\mbox{lm/W}$
- Symmetrical beam angle: 100° x 100°
- Mounting bracket for up to 180° tilting
- Type of protection: IP65
- Impact resistance: IK07
- Ambient temperature in operation: -20...+50 °C
- Connection via 1 m cable, wiring required



# **TECHNICAL DATA**

### Electrical data

Nominal wattage20.00 WOperating modeIntegrated LED driverNominal voltage220240 VPower factor λ> 0.90Mains frequency50/60 HzMax. no. of lum. on circuit break. B16 A83		
Nominal voltage 220240 V   Power factor λ > 0.90   Mains frequency 50/60 Hz	Nominal wattage	20.00 W
Power factor λ > 0.90   Mains frequency 50/60 Hz	Operating mode	Integrated LED driver
Mains frequency 50/60 Hz	Nominal voltage	220240 V
	Power factor $\lambda$	> 0.90
Max. no. of lum. on circuit break. B16 A 83	Mains frequency	50/60 Hz
	Max. no. of lum. on circuit break. B16 A	83
Max. no. of lum. on circuit break. C10 A 66	Max. no. of lum. on circuit break. C10 A	66
Max. no. of lum. on circuit break. C16 A 106	Max. no. of lum. on circuit break. C16 A	106
Inrush current 19.0 A	Inrush current	19.0 A
Total harmonic distortion < 25 %	Total harmonic distortion	< 25 %

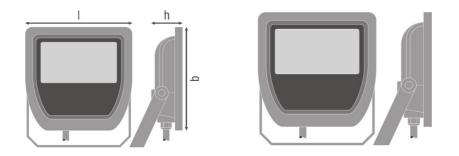
#### Photometrical data

Color temperature	4000 K
Luminous flux	2200 lm
Luminous efficacy	110 lm/W
Standard deviation of color matching	≤5 sdcm
Light color (designation)	Cool White
Color rendering index Ra	≥80

# Light technical data

Beam angle	100 ° x 100 °

# Dimensions & weight



Length	130.0 mm
Width	140.0 mm
Height	41.0 mm
Product weight	560.00 g

Cable length 1000 mm	
	1000 mm

#### Colors & materials

Body material	Aluminum/Polycarbonate (PC)
Product color	White
Housing color	White
Cover material	Tempered glass

### Temperatures & operating conditions

# Lifespan

Number of switching cycles	100000
Lifespan L70/B50 at 25 °C	50000 h
Lifespan L80/B10 at 25 °C	30000 h
Lifespan L90/B10 at 25 °C	15000 h

### Additional product data

Mounting type	Surface
Mounting location	Wall / Ceiling / Floor

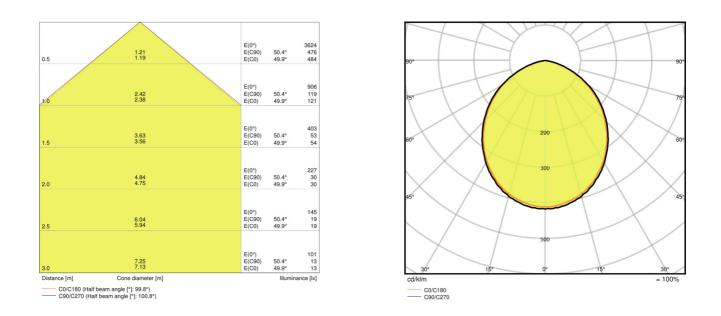
#### Capabilities

Adjustable	Yes
Dimmable	No
Type of connection	Cable, 3-pole
LED module replaceable	Not replaceable

#### Certificates & standards

Protection class IK (shock resistance)	IK07
Glow Wire Test according to IEC 695-2-1	650 °C
Photobiological safety group EN62778	RG 1
Photobio. safety group acc. to EN62471	RG 0
Protection class	1
Type of protection	IP65
Luminaire with limited surface temperature, class "D"	Yes
Standards	CE/CB/TÜV SÜD/EAC/RoHS

#### Light Distribution



#### LDC typ cone

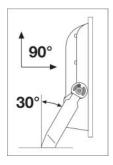
# LOGISTICAL DATA

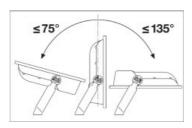
#### Product code Packaging unit (Pieces/Unit) Dimensions (length x width x Volume Gross weight height) 4058075097506 Folding carton box 46 mm x 146 mm x 197 mm 611.00 g 1.32 dm<sup>3</sup> 1 4058075097513 Shipping carton box 309 mm x 255 mm x 228 mm 6660.00 g 17.97 dm<sup>3</sup> 10

LDC typ polar

The mentioned product code describes the smallest quantity unit which can be ordered. One shipping unit can contain one or more single products. When placing an order, for the quantity please enter single or multiples of a shipping unit.

#### ADDITIONAL CATALOG INFORMATION





# **REFERENCES / LINKS**

#### For Guarantee see

www.ledvance.com/guarantee

#### DISCLAIMER

Subject to change without notice. Errors and omission excepted. Always make sure to use the most recent release.